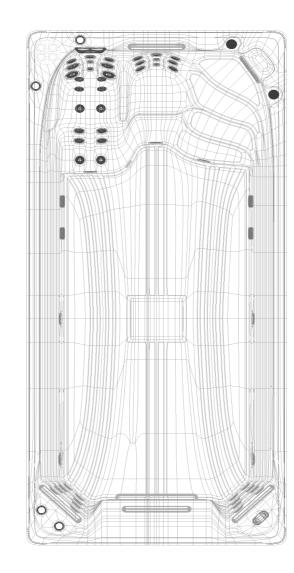


An appreciation for heritage without being defined by it, quirky, stylish and fun.

Our amazing range of Swim Spas has been designed exclusively for you and your family. You can choose every zone of your Swim Spa to personalise the perfect aquatic exercise experience.

Exclusively designed in the UK – specifically for our precious customers, and our inclement climate, our exclusive Swim Spa range offers more exercise options, is energy efficient, environmentally friendly and above all – our Award Winning swim spas are the best in the industry

With the addition of the unrivalled Turbine technology, you can benefit from a true swimming experience that can be personalised to suit you!



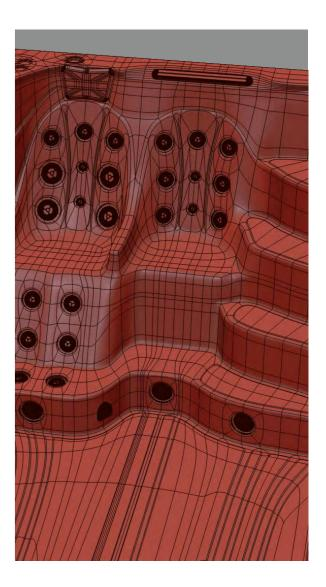
PROUDLY DESIGNED IN THE UK

We have invested 12 months and a huge budget in creating the right partnership, the right designs and the right processes - this is important to us to ensure that our customers will buy a product that is reliable, safe and energy efficient.

Our range of 13 hot tubs feature the very best available innovations and North American parts and components.







T400ST+SLIDE

SPECIFICATION

 DIMENSIONS:
 705 x 225 x 152 CM

 WATER CAPACITY:
 Approx. 8,208L

WEIGHT: 1,450KG

SWIM JETS: 3 x High Flow River Jets

LIGHTING: Underwater Lighting

PUMPS: 3 x 3HP + 1 x 2HP

3 x 3HP + 1 x 2HP 2 x Circulation Pump 1HP(+2HP)

IETS: 43 (40 Hydrotherapy / 3 Swim)

CONTROLLER: Balboa Touch Screen

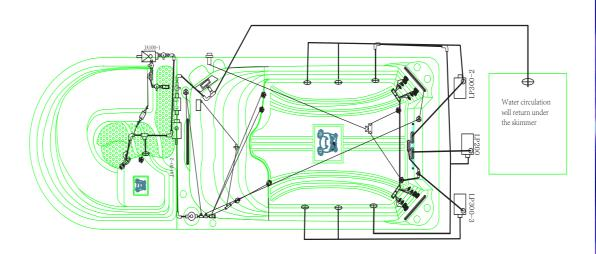


HIGHLIGHTS

- 3 High Flow River Swim Jets 2 Hydrotherapy Stand Up Zones
- Exercise Zone 4 Massage Areas Pure Zone Ozone Purification System
- Easy Access Steps and Exercise Area With Non-Slip Design 3 Waterfalls
- Eco Zone Triple Layer Insulation Safety Rail Underwater Lighting
- Levitator Jets Upstream Bouyancy Swim Technology
- Jet streams at a 45-degree angle from below for a perfect water position
- Highest Quality Control System: Balboa Spa Touch (Touchscreen)
- Fitness Equipment included (Resistance Arm Bands, Row Bars, Adjustable Belted Swim Tether)
- Clear Zone Easy Clean Commercial Grade Water Filtration System


FEATURE PACKED AS STANDARD

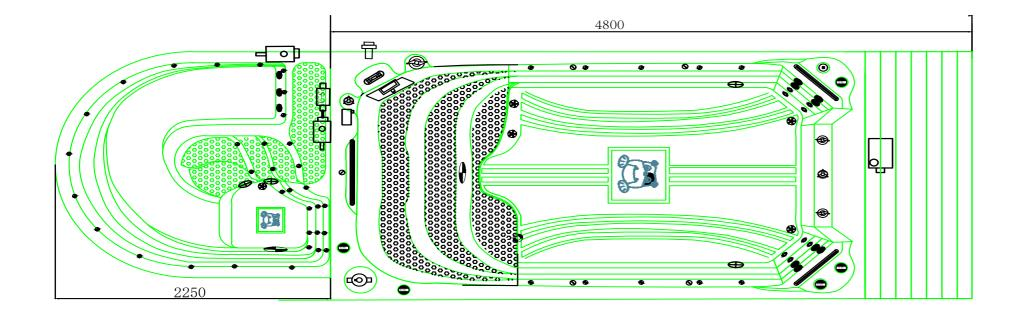
Immersed Jet Chambers	Steel Reinforced Spa Acrylic
Safe Skimmer	Adjustable Dial
Tactile Therapy	Titanium Heater
Fast Flow Refill Drain	Freeze Protection
High Power LX Pumps	Quick access Gate Valves
Water Diverters	Heat Pump Ready
Swimming Resistance Pole	WiFi Ready
Thermal Sealed Ultra Locking Cover	Stainless Steel Adjustable Jets
Solid Zone ™- ABS Base	Adjustable and Interchangeable Massage Jets
Solid Zone™ - Galvanized Steel Frame	Easy Access Panel for Service and Maintenance





T400ST+SL SCHEMATIC





SHELL COLOURS



SILVER WHITE MARBLE



WHITE PEARLESCENT



NICKEL

CABINET COLOURS



CHARCOAL



BROWN



GREY

COVER COLOURS



BROWN



GREY









WARWICKSHIRE Spa House, Watling Street Dordon Warwickshire CV9 2PZ 01827 897000



LUTTERWORTH Coventry Road Lutterworth LE17 4JB 01455 558975



CHESHIRE Mobberley Rd Knutsford Cheshire WA16 8JF 01565 750850





Ш





Due to continuous improvement programs, British Hot Tubs may make product enhancements and modifications that may not be reflected in the shown content/images. Please see your local Dealership for current specifications.